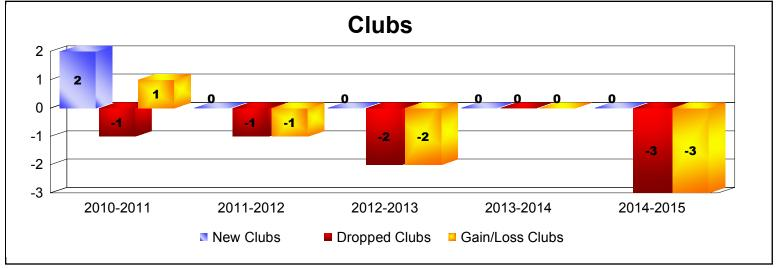
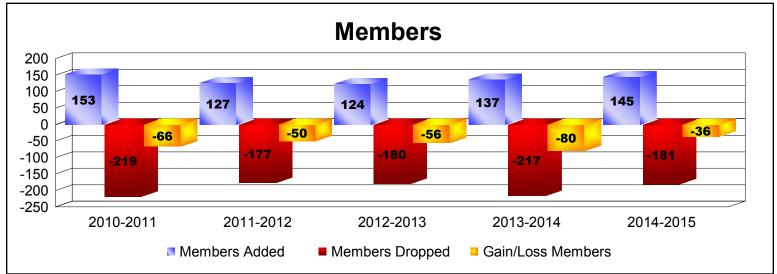
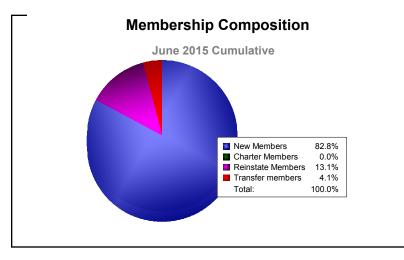
District 20 O

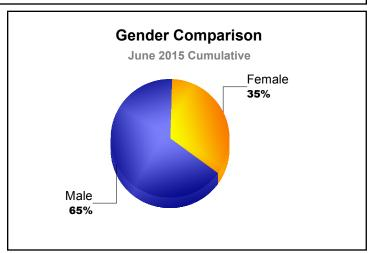
As of June 2015 Cumulative

Year	New Clubs	Dropped Clubs	Gain/ Loss Clubs	New Members	Charter Members	Reinstate Members	Transfer Members	Total Member Added	Total Members Dropped	Gain/ Loss Members
2010-2011	2	-1	1	95	42	15	1	153	-219	-66
2011-2012	0	-1	-1	114	0	10	3	127	-177	-50
2012-2013	0	-2	-2	101	0	12	11	124	-180	-56
2013-2014	0	0	0	113	0	20	4	137	-217	-80
2014-2015	0	-3	-3	120	0	19	6	145	-181	-36
Average	0	-1	-1	109	8	15	5	137	-195	-58









MBR0065 Page 1 of 1 7/23/2015 9:07:44AM